POWDERED HOT CHOCOLATE DISPENSERS

POWDERED HOT CHOCOLATE DISPENSERS

Project

Date

Models GB1HC-CP GB2HC-CP,

Item #

Quantity

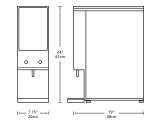


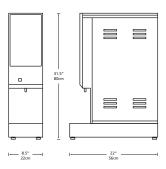
model GB2HC-CP

Features

- Fast Flow dispenses beverages 30% faster, reducing wear and tear on major dispenser components.
- Vacuum Steam Removal System ensures the powdered mix remains dry, to eliminate clogging, caking, and bridging.
- Moisture and powder collection tray prevents excess moisture and product powder from reaching the vacuum motor.


POWDERED HOT CHOCOLATE DISPENSERS





model GB2HC-CP

model GB1HC



MODEL	DESCRIPTION	DOOR LIGHTING	DOOR CONNECTION	TANK CAPACITY	ELECTRICAL	PRODUCT DIMENSIONS (H X W X D)	SHIP WEIGHT
GB1HC-CP (08003QL)	Black, medium volume dispenser. (1) hopper with 8 lbs. (3.6 kg) capacity. NSF Certification	Non-Lit Door	Right-Side Hinge	1.4 gallon (5.3 L)	120V / 1.8kW 15A / 1 Ph	24" x 7.75" x 19" (61 cm x 20 cm x 48 cm)	30 lbs. (13.6 kg)
GB2HC-CP (08003TL)	Black, medium volume dispenser. (2) hoppers with 4 lbs. (1.8 kg) capacity each. C-UL US, NSF Certification	Non-Lit Door	Right-Side Hinge	1.4 gallon (5.3 L)	120V / 1.8kW 15A / 1 Ph	24" x 7.75" x 19" (61 cm x 20 cm x 48 cm)	32 lbs. (14.5 kg)

Plumbing: 0.25" (0.64 cm) water line required.

Electrical: NEMA 5-15P line cord included for all models except GB1HCCPX.